




The bank for a changing world



Summary

01

Macro and market views Currencies

02 05

Bonds Commodities

03 06

Equities Alternative investments

Macro and market views





ASSET STRATEGY IN BRIEF - APRIL 2025 16 April, 2025 - 4

Macro and Market Views - Rising policy uncertainty and tariff concerns are starting to weigh on US domestic investment and consumption. - In the eurozone, consumer confidence remains on an upward trend as the ECB continues to reduce benchmark interest rates. The announced German Macro stimulus plan should boost long-term potential growth. Chinese stimulus could bring positive surprises. - Positive on core eurozone government bonds and on UK gilts - Following the 2 April announcement of further US tariffs, we upgrade US Treasuries to Positive. We initiate a 3-month target on 10Y US Treasury yields at. 4.0% Rates - US, Euro central banks to cut benchmark rates to 4%, 2% by end-2025 - We see both the US 2-year and 10-year yields at 4.25% in 12 months. Our 12-month target on the German 10-year bund yield is 2.5%. - We stay Positive given the strong technicals, high carry and low volatility. We prefer maturities of up to 10 years in the eurozone and maturities of up to 5 years in the US. Credit - We continue to like EUR IG corporate bonds, and we stay Positive on UK IG corporates (offering a 5.5% average yield). - Following the 2 April US tariff announcement, we downgrade Equities to Neutral - Favour UK, Japan, China. We downgrade the US to Negative. - Positive on Health Care, Utilities, Industrials and European Financials. - Negative on US IT and Consumer Discretionary. **Equities** - We downgrade US Materials & Financials from Positive to Neutral. - EU Utilities are upgraded from Neutral to Positive; EU travel and leisure from Neutral to Negative. - We remove our preference for US SMIDs - Lagged impact from higher interest rates to fade after stability in commercial real estate returns in Q2/Q3 2024. We see European real estate prices **Real Estate** slowly stabilising, with rental yields now more attractive. - Industrial/logistics exposure preferred for healthy yields, higher expected rental growth on robust underlying demand growth. - Gold: Positive view as EM central banks continue strategic purchases and Asian households remain buyers. Gold 12m target is USD 3200/ounce. - Negative stance on Oil, price range for Brent crude oil of USD 60-70 on weaker global oil demand, and higher OPEC and non-OPEC production. Commodities - We downgrade industrial metals from Positive to Neutral, in view of the expected global growth slowdown due to the trade war. - EUR/USD: US dollar strength has reversed dramatically on the back of a weaker US growth outlook, and expectations of more Fed rate cuts this year. We have adjusted our 3-month and 12-month targets to 1.05 (value of one EUR). FX - USD/CNY: We are revising our 3-and 12-month USD/CNY target to 7.30.

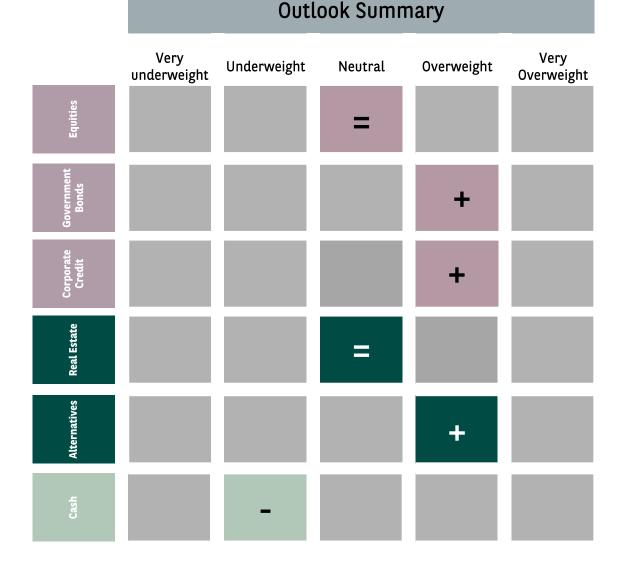


ASSET STRATEGY IN BRIEF - APRIL 2025

Asset Allocation

Allocation changes this month:

- ☐ Equities: We downgrade Global Equities to Neutral and US Equities to Negative. US Materials & US Financials are downgraded from Positive to Neutral. We remove our preference for US SMIDs. EU Utilities are upgraded from Neutral to Positive. EU Travel and Leisure from Neutral to Negative.
- **■** Bonds: We tactically turn Positive from Neutral on US Treasuries.
- ☐ FX: EUR/USD: we have revised our 3-month and 12-month targets to 1.05 (value of one EUR). USD/CNY: We are revising our 3-and 12-month targets to 7.30. EUR/SEK: We change our 3-month target to 11 and our 12-month target to 11.20 (value of one EUR).
- ☐ Commodities: We downgrade Industrial Metals from Positive to Neutral, in view of the expected global growth slowdown due to the trade war.





ASSET STRATEGY IN BRIEF - APRIL 2025 16 April, 2025 - 6

Key macro & market forecasts

	GDP Growth %		Inflation %		Central Bank Rates %			Key market forecasts			
	2025e	2026e	2025e	2026e		Now	3M	12M		Now	12M
US	1.8	1.3	3.3	3.4	US Fed Funds Rate	4.50	4.25	4.00	US 10Y yield %	4.01	4.25
Eurozone	1.3	1.5	2.2	2.0	ECB Deposit Rate	2.50	2.25	2.00	Euro 10Y yield %	2.54	2.50
Japan	1.0	0.2	3.2	2.1	Bank of Japan Policy Rate	0.50	0.75	1.00	UK 10Y Yield %	4.39	4.00
UK	1.1	0.9	3.3	2.5	Bank of England Base Rate	4.50	4.25	3.5	S&P 500	5693	n/a
China	4.5	4.3	0.8	1.0	China 7D reverse repo rate	1.50	1.40	0.9	Euro STOXX 50	5396	n/a
									Oil Brent USD/bbl	67.81	60-70
									Gold USD/oz	3083	3200

Source: BNP Paribas WM. As at 04 April 2025



Bonds





ASSET STRATEGY IN BRIEF - APRIL 2025 16 April, 2025 - 8

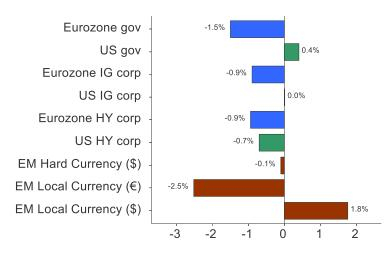
Fixed Income at a glance

March was characterised by the EU spending package, concerns about growth in the US, shifts in central bank expectations and uncertainty in US policy including tariff anxiety. This has led to sharp movements in long-term bond yields and wider credit spreads for lower-rated corporate bonds.

Amid these uncertainties, we tactically turn Positive from Neutral on US Treasuries. Higher bond yields in EUR core and UK government bonds present an opportunity to lock in attractive yields. We also prefer to stay in quality in credit and we favour EUR IG credit.

10-year yield	03/04/2025	12-month target		
US	4.18	4.25		
Germany	2.73	2.50		
UK	4.52	4.00		

Returns over one month



Source: LSEG Datastream, Bloomberg and JPM indices, 02/04/2025

Central Banks

The Fed has paused its rate-cutting cycle for the moment. We still expect 2 rate cuts this year, leading to a terminal rate of 4%. We also expect 2 rate cuts from the ECB, and a terminal rate of 2%.

Government Bonds



We tactically turn Positive from Neutral on US Treasuries given their safe-haven characteristics. We are Positive on German and UK government bonds as



well as on US inflation-linked bonds.

Peripheral bonds



We expect peripheral spreads to remain compressed for the next few months, and we think they will widen in H2 2025. We keep a Neutral view on the asset class.

Corporate Investment Grade (IG) Bonds



We prefer EUR IG (Positive view) over USD IG (Neutral view) due to its better credit metrics and lower volatility. We prefer maturities up to 10 years in the eurozone and up to 5 years in the US.

Corporate High Yield (HY) Bonds



We expect spreads to widen in the face of weak growth, but only modestly, as corporate fundamentals are in good shape and demand for yield is solid.

Emerging Market (EM) Bonds



We prefer a Neutral view since the unpredictable US policy and its impact on growth, inflation and the dollar can hurt EM countries.





Our position for this month Evolution of our position since last month

The bank for a changing world

Currencies

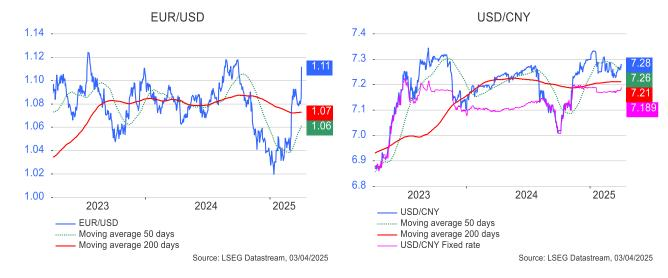




ASSET STRATEGY IN BRIEF - APRIL 2025 16 April, 2025 - 10

Currencies at a glance

- EUR/USD: We see two reasons to expect the USD dollar to rebound from its recent weakness: i) higher US inflation due to higher tariffs is likely to lead to fewer rate cut expectations in the US, while expectations of a J-curve pattern for the eurozone could lead to expectations of more rate cuts, and ii) sustained uncertainty and risk aversion have historically been supportive for the USD. Taking these factors into account, we have adjusted our 3-month and 12month targets to 1.05 (value of one EUR).
- USD/CNY: The PBoC left the 1Y & 5Y policy rated (LPR) unchanged at 3.1% and 3.6% respectively in March. We expect the CNY to stabilise against the USD this year. Moreover, the central bank is keeping the USD/CNY fixing flat at around 7.17 despite the additional US tariffs. The +2% band rule implies that the USD/CNY can't really go above 7.32. We are revising our 3-and 12-month USD/CNY targets to 7.30.





>> TARGET 12M EUR/CHF: 0.94

The SNB cut rates by 25bp in March. The terminal rate is **0.25%.** The EUR/CHF is not expected to appreciate much due to the improving economic outlook in the eurozone. Switzerland has higher than expected tariffs and, although pharmaceuticals have been temporarily excluded, further announcements may be made. We maintain our 3- and 12-month EUR/CHF targets at 0.94 (value of one EUR).



>> TARGET 12M EUR/GBP: 0.83

The BoE held the Bank Rate at 4.50% in March. As expected, the UK faces the US minimum tariffs imposed by the US. The interest rate differential should continue to support the GBP. The GBP should remain strong against the euro. Our 3-month and 12-month targets remain at 0.83 (value of one EUR).





>> TARGET 12M USD/JPY: 150

The BoJ held its monetary policy at 0.50% in March. We expect two more hikes this year and two more in 2026, with a terminal rate of 1.50%. Tariffs on Japan are higher than expected. This could weigh on the economic outlook. The upside for the yen is limited given the US Fed rate outlook. Our 3-month and 12-month targets for USD/JPY are 150 (the value of one USD).



>> TARGET 12M EUR/SEK: 11.20

The Riksbank left its key rate unchanged at 2.25% in March. We believe the reasons for the outperformance are the end of the Riksbank's easing cycle, upside inflation surprises, improving macroeconomic data and the outperformance of Swedish equities. However, we believe that the SEK remains sensitive to tariffs. We change our 3-month EUR/SEK target to 11 and our 12-month target to 11.20 (value of one EUR).



>> TARGET 12M USD/MXN: 22

The Banxico cut its policy rate by 50bp to 9% in March as **expected.** We are cautious on the MXN due to uncertainty over potential changes to the USMCA, a more dovish stance from the central bank, and the impact of a tougher stance on immigration. Considering these factors, our USD/MXN 3-month target is 21 and our 12-month target is 22 (value of one USD).



>> TARGET 12M USD/CAD: 1.40

The Bank of Canada lowered its interest rate by 25 basis points to 2.75% in March. US tariff uncertainty is still weighing on the currency. This leaves the CAD vulnerable. However, a likely deal, more fiscal stimulus and the upcoming 2025 election could provide support for the CAD. Given these factors, our 3month target for the CAD is 1.45 and our 12-month forecast is 1.40 (value of one USD).

ASSET STRATEGY IN BRIEF - APRIL 2025

Forex at a glance

FX FORECASTS EUR

	Country		Spot 03/04/2025	Trend	Target 3 months (vs. EUR)	Trend	Target 12 months (vs. EUR)
	United States	EUR / USD	1.11	Positive	1.05	Positive	1.05
	United Kingdom	EUR / GBP	0.84	Neutral	0.83	Neutral	0.83
	Japan	EUR / JPY	161.70	Positive	158	Positive	158
	Switzerland	EUR / CHF	0.95	Neutral	0.94	Neutral	0.94
	Australia	EUR / AUD	1.75	Positive	1.59	Positive	1.64
	New-Zealand	EUR / NZD	1.90	Positive	1.75	Positive	1.75
	Canada	EUR / CAD	1.56	Positive	1.52	Positive	1.47
	Sweden	EUR / SEK	10.78	Negative	11.00	Negative	11.20
	Norway	EUR / NOK	11.43	Neutral	11.60	Neutral	11.30
Asia	China	EUR / CNY	8.12	Positive	7.67	Positive	7.67
	India	EUR / INR	95.01	Positive	92.40	Positive	92.40
Latam	Brazil	EUR / BRL	6.22	Positive	6.09	Neutral	6.30
	Mexico	EUR / MXN	22.12	Neutral	22.05	Negative	23.10

Sources: BNP Paribas, LSEG

FX FORECASTS USD

	Country		Spot 03/04/2025	Trend	Target 3 months (vs. USD)	Trend	Target 12 months (vs. USD)
	Eurozone	EUR / USD	1.11	Negative	1.05	Negative	1.05
	United Kingdom	GBP / USD	1.32	Negative	1.27	Negative	1.27
	Japan	USD / JPY	145.44	Negative	150.00	Negative	150.00
	Switzerland	USD / CHF	0.86	Negative	0.90	Negative	0.90
	Australia	AUD / USD	0.64	Positive	0.66	Neutral	0.64
	New-Zealand	NZD / USD	0.58	Positive	0.60	Positive	0.60
	Canada	USD / CAD	1.40	Negative	1.45	Neutral	1.40
Asia	China	USD / CNY	7.30	Neutral	7.30	Neutral	7.30
	India	USD / INR	85.45	Negative	88.00	Negative	88.00
Latam	Brazil	USD / BRL	5.60	Negative	5.80	Negative	6.00
	Mexico	USD / MXN	19.89	Negative	21.00	Negative	22.00
EMEA	South Africa	USD / ZAR	18.74	Positive	18.00	Positive	17.50
	USD Index	DXY	102.07	Positive	106.56	Positive	106.30

Sources: BNP Paribas, LSEG



Equities





Liberation Day

The risks are rising

- **Demolition Day** The result of Trumps tariff announcement is clearly negative for growth on a global basis and even carry stagflationary elements for the US economy. Thus, economic uncertainties are unlikely to retreat materially. They could even accelerate again at any time, e.g. as a response to other countries' retaliation. Hence, we revise our long-held positive stance on equites and downgrade our overall view from Overweight to Neutral.
- Winter is coming we downgrade our view on the US equity market from Neutral to Underweight. The effects from the tariff announcements should have negative impacts on consumption while driving up companies' input costs. Thus, profits may face pressure from two sides, but this is not yet reflected in analysts' estimates. The still high level on concentration in US mega cap names is another reason for concern. Valuations are still well above historic turning points and companies could face regulatory pressures in the US while being an obvious target for European retaliatory measures. We stick to our preference for the equal-weighted S&P in the US.
- It could still get worse While we keep our regional preferences, we would advise reviewing high exposure to global trade and US tariffs sensitivity. The longer the trade uncertainties and high tariff levels persist, the more negative the overall consequences will be. In such scenario another review of the overall equities allocation would be appropriate.



Main recommendations



Losing faith in US Small Caps. The risks for a severe growth slowdown, driven by a deterioration of consumption, are rising. We thus remove our preference for US SMIDs. Quality mid and even large caps should do better in this environment. Prefer the equal-weighted S&P.



It's not over until it's over - we have previously argued that valuations of US mega caps are unsustainable. Despite the recent underperformance of ~ 15pp vs the SPW, we still think it may be too early to aggressively reposition in US mega tech. Firstly, valuations are still above previous turning points. Second, regulatory risk has increased following the recent anti-trust comments from FTC chair Ferguson.



We downgrade US Materials and US Financials from Positive to Neutral due to the expected US economic slowdown. These sectors were not that cheap. We also downgrade EU Travel and Leisure from Neutral to **Negative** as such expenses are likely to fall sharply.

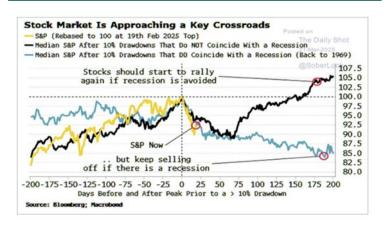


At contrary, EU utilities are upgraded from Neutral to Positive as they should outperform in the current uncertain context and with the support of German/EU infrastructure plans.

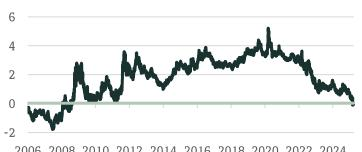


The key risks are further increases in tariffs in a new round of escalation. In addition, the inflationary impact needs to be monitored as it could prevent the FED from supporting a slowing economy with lower interest rates. The risk of recession has increased.

Recession or no Recession?



DAX VS BUND (DIV) YIELD SPREAD AT DECADE LOWS



2006 2008 2010 2012 2014 2016 2018 2020 2022 2024

——DAX Div Yld - 10Y Bund Yield (in %)

Source: BNP Paribas, Bloomberg

The bank for a changing world

Classification: Internal

Asian Equities view

ASIA COUNTRY PREFERENCE







COUNTRY

China Singapore South Korea Indonesia Taiwan, Thailand Malaysia Philippines India

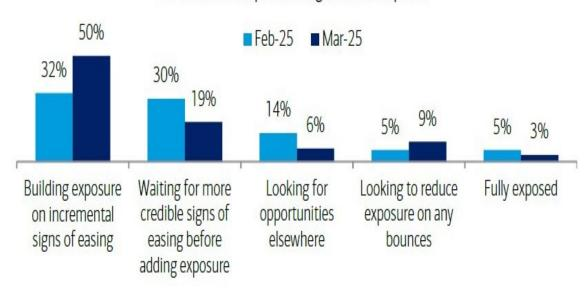
China reported surprisingly robust economic activity to start the year. Retail sales, fixed asset investment and industrial production all grew more than expected in January and February, though unemployment rose to a two-year high. The "Two Sessions" earlier in the month were also generally viewed as proactive, with the fiscal budget deficit to rise to around 4% of GDP, while monetary easing seems set to continue. A clear focus on AI was also established to foster more technology breakthroughs and become more selfreliant. Beijing also unveiled plans to boost consumption, focusing on raising income, stabilising property and stock markets, as well as improving medical and pension services. China equities continue to outperform YTD, particularly Chinese tech. We are still in the midst of a near-term consolidation after being technically overbought. Even with the re-rating, valuations are still cheap. Recent earnings and guidance from big techs have also been very positive. Flows towards Chinese equities are increasing as global institutional investors seek to rebuild China exposure. We continue to be Positive on China equities particularly techs and high dividend plays (banks, telecom). Further corrections can be seen as an opportunity to increase Chinese exposure.

Interest in Chinese Equities has been increasing

Close to half the investors seek to build China exposure

FMS current stance/positioning on China equities

Current stance/positioning on China equities



Source: BofA Asia Fund Manager Survey, as of 18 March 2025



Commodities





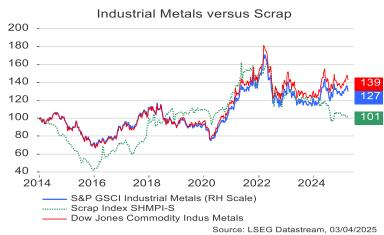
Commodities at a glance

After a decent performance in Q1, **industrial metals** are now correcting as high US import tariffs have increased fears of a major global growth slowdown. In addition, the fears of US tariffs led to a rush to buy copper, which is now easing as copper has been exempted for the time being.

BASE METALS



We downgrade our view on industrial metals from Positive to Neutral, given the expected economic slowdown due to the trade war. Longer term, we continue to expect that growing demand for the energy transition and infrastructure to outpace expected supply growth.



BNP PARIBAS
WEALTH MANAGEMENT

Brent recently fell below USD 70 on expectations of lower demand due to the economic slowdown caused by the trade war. In addition, OPEC+ is starting to reverse its production cuts, and at a faster pace than originally announced. Tighter US sanctions on Iran, Venezuela and possibly Russia only partially offset these supply/demand developments. We remain negative, with a 12-month target range of USD 60-70.

OIL



We remain Negative, with a 12-month target range of USD 60-70. Downside risks remain, given slower global growth, Trump's policy favouring lower oil prices, significant non-OPEC supply growth and the start of the unwinding of OPEC+ production cuts.



Our position for this month

Evolution of our position from last month

Gold rallied to a new all-time-high above the USD 3000 level, mainly supported by the uncertainties surrounding Trump's policies (trade tariffs, geopolitics, inflation, fiscal deficits...) and the re-escalation of the Middle-East conflict.

We maintain our Positive mid/long term view and target price of USD 3200/oz.

GOLD


We expect the uptrend to continue, with strong support from safe-haven demand due to high geopolitical and economic uncertainties related to Trump's policies and the trade war. In addition, central banks continue to accumulate gold reserves and falling interest rates and the USD are supportive. 12-month price target of USD 3200/oz.



The bank for a changing world

Alternative Investments





Alternative Investments

Performance remains quite positive this year, especially for long-short equity and event driven.

Last month was also generally positive except for macro.

Positive opinion on Event Driven, Long-Short equity and Relative Value.

Global Macro



Neutral: Markets are now contending with the unpredictability of the new Trump administration with potentially drastic moves. Whatever the outcome, bullish or bearish, macro managers will eventually be able to adjust to new situations, and trade them from either a long or short perspective.

Event Driven



Positive: Donald Trump's election is expected to be a gamechanger for US M&A activity after years of reduced deal flow. A "friendlier" regulatory environment should encourage corporates to trigger deals, particularly in sectors such as Energy, Finance and Industry. But it will remain necessary to be cautious in certain sectors such as Media, and Technology.

Alternative UCITS (HFRU index) -2 -1 0 1 2 3 Event Driven - 0.2% Composite - 0.6% Relative Value Arbitrage - 1.3% Macro - 1.3% -1.4% -2 -1 0 1 2 3 1.6% 0.8% 1.2% 1

Long/Short Equity



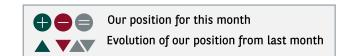
Positive: Market breadth has recently improved following the recent period of outperformance that was concentrated in the "magnificent seven". Intra-market equity dispersion has returned to historically high levels, with a very wide gap between expensive and cheap stocks, paving the way for better long and short stock-picking opportunities.

Relative Value



Positive: Credit dispersion may increase further as high yield companies react to "higher for longer" rates as their debt maturities approach.. Convertible bond arbitrage strategies are benefiting from increased issuance & refinancing/liability management. Government bond relative value arbitrage should benefit from diverging monetary policies & inflation, with less risk than directional macro trades







BNP PARIBAS WEALTH MANAGEMENT CHIEF INVESTMENT ADVISOR (CIA) NETWORK



Edmund SHING

Global Chief Investment Officer

ASIA

Prashant BHAYANI

Grace TAM

Chief Investment Officer

Chief Investment Advisor

BELGIUM

Philippe GIJSELS

Chief Investment Advisor

Alain GERARD

Senior Investment Advisor, Equities

Patrick CASSELMAN

Senior Commodities Strategist

LUCA IANDIMARINO

Chief Investment Advisor

LUXEMBOURG

ITALY

GUY ERTZ

Deputy Chief Investment Officer

Edouard DESBONNETS

Senior Investment Advisor, Fixed Income

GERMANY

Stephan KEMPER

Chief Investment Strategist

FRANCE

Charles GIROT

Senior Investment Advisor

Isabelle ENOS

Senior Investment Advisor

DISCLAIMER

This marketing document is provided by the Wealth Management business of BNP Paribas, a French public limited company with a capital of € 2.261.621.342, registered office 16 bd des Italiens 75009 Paris - France, registered at RCS Paris under number 662,042,449, authorised in France, under the number 662,042,449, approved in France by the Autorité des Marchés Financiers (AMF). As a marketing document, it has not been produced in accordance with regulatory constraints to ensure the independence of investment research and is not subject to the prior transaction ban. It his not been submitted to the AMF or other market authority. This document is confidential and intended solely for use by BNP Paribas SA, BNP Paribas Wealth Management SA and companies of their Group ('BNP Paribas') and the persons to whom this document is issued. It may not be distributed, published, reproduced or revealed by recipients to other persons or reference to another document without the prior consent of BNP Paribas.

This document is for informational purposes only and does not constitute an offer or solicitation in any State or jurisdiction in which such offer or solicitation is not authorised, or with persons in respect of whom such offer, solicitation or sale is unlawful. It is not, and should under no circumstances be considered as a prospectus. The information provided has been obtained from public or non-public sources that can be considered to be reliable, and although all reasonable precautions have been taken to prepare this document, and, in the event of any reasonable precautions, the accuracy or omission of the document shall not be recognised. BNP Paribas does not certify and guarantees any planned or expected success, profit, return, performance, effect, effect or profit (whether from a legal, regulatory, tax, financial, accounting or other point of view) or the product or investment. Investors should not give excessive confidence in theoretical historical information relating to theoretical historical performance. This document may refer to historical performance; Past performance is not a guide to future performance.



The information contained in this document has been drafted without taking into account your personal situation, including your financial situation, risk profile and investment objectives. Before investing in a product, the investor must fully understand the risks, including any market risk associated with the issuer, the financial merits and the suitability of such products and consult its own legal, tax, financial and accounting advisers before making an investment decision. Any investor must fully understand the characteristics of the transaction and, if not otherwise provided, be financially able to bear the loss of his investment and want to accept such risk. The investor should remember that the value of an investment as well as the income from them may fall as well as rise and that past performance is not a guide to future performance. Any investment in a product described is subject to prior reading and to an understanding of the product documentation, in particular that which describes in detail the rights and duties of the investors and the risks inherent in an investment in that product. In the absence of any written provision, BNP Paribas does not act as an investor's financial adviser for its transactions.

The information, opinions or estimates contained in this document reflect the author's judgement on the day of his drafting; they must not be considered as authority or be substituted by anyone in the exercise of his or her own judgement and subject to change without notice. Neither BNP Paribas nor any BNP Paribas Group entity will be liable for any consequences that may arise from the use of the information, opinions or estimates contained in this document.

As a distributor of the products presented in this document, BNP Paribas may receive distribution fees on which you can obtain further information on specific request. BNP Paribas, its employees or Directors may hold positions in or relationship with their issuers.

By receiving this document you agree to be bound by the above limitations.

© BNP Paribas (2025). All rights reserved.

Pictures from Getty Images.

The bank for a changing